

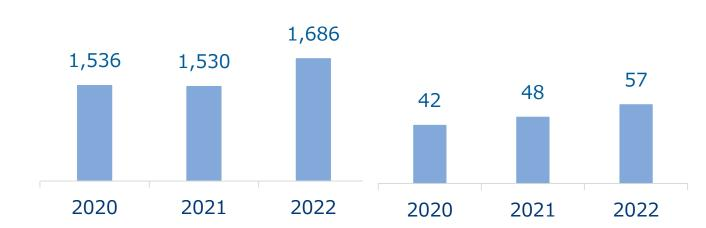
Toyal Group

[Data] Sustainability Report 2023

Number of employees (non-consolidated)

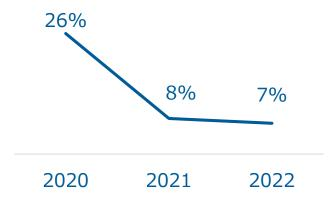
Number of personnel additions

(non-consolidated)



Average 3-year turnover rate

(non-consolidated)



*The scope has been changed from the 2023 data edition.

(Including assistant positions and line positions)

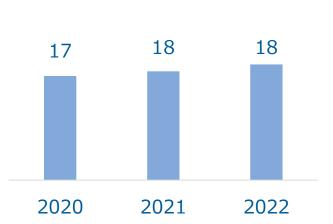


FY 2022 (non-consolidated)



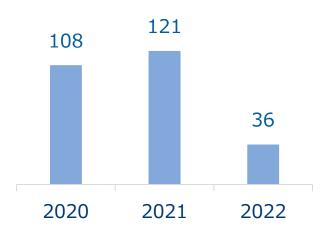
Average length of service

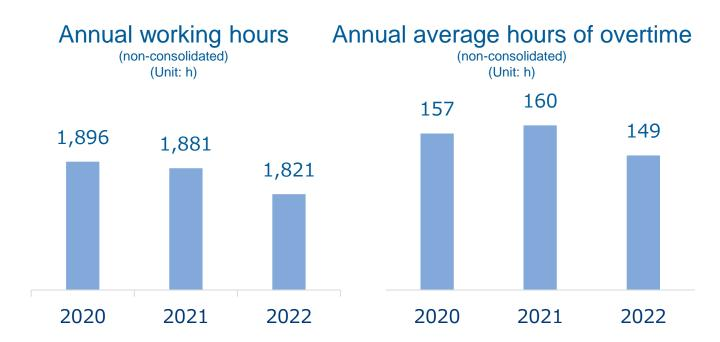
(non-consolidated)



Number of retirees rehired

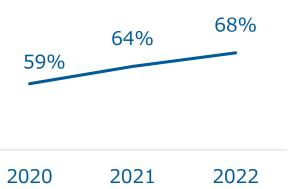
(non-consolidated)







(non-consolidated)



Number of employees taking childcare leave

(non-consolidated)

Diversity

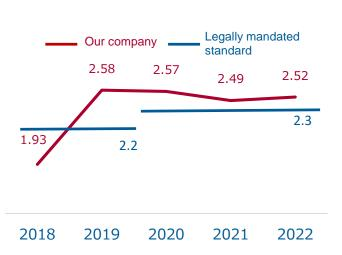
FY 2022 (non-consolidated)

Male	2 6
Female	3

Rate of female employees	13.5 %
Rate of female managers	3.7 %
Rate of foreign employees	0.8 %
gender pay gap	7 1 %

Employment of people with disabilities

(non-consolidated) (Unit: %)



Other human capital indicators

FY 2022 (non-consolidated)

Rate of employees received career or skills training	7 9 %
Rate of collective agreement on working conditions	7 0 %
Rate of union membership employee	7 0%

Environmental troubles

(Our Group)

Environmental complaintsEnvironmental accidents

Troubles

FY 2019	Yao Works	Noise complaint
FY 2020	Gumma Works	Odor/noise complaint
FY 2020	Toyal Europe S.A.S.U.	Oil spill
FY 2022	Yao Works	Odor complaint
FY 2022	Yao Works	noise complaint

Energy consumption

(non-consolidated)

Energy consumption (crude oil equivalent) (1,000 kL)

Proceeds-based specific energy consumption (kL/million yen)



CO₂ emission amount

(non-consolidated)

SCOPE2 CO_2 emission (1,000 t)

SCOPE1 CO_2 emission (1,000 t)

Proceeds-based specific CO₂ emission amount (t/million yen)



Industrial waste amount

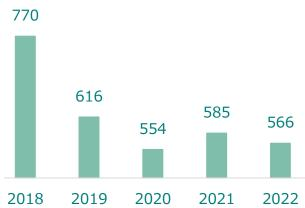
(non-consolidated)

- Special Management Industrial Waste (t)
- Industrial Waste (t)
- Proceeds-based specific waste weight (t/million yen)



Plastic waste generated

(non-consolidated) (Unit: ton)



Total water intake

(non-consolidated) (Unit: ton)



COD (Chemical oxygen demand) emissions

(non-consolidated) (Unit: ton)



Emission amount of substances subject to PRTR

Fy2022(non-consolidated)

(Unit: kg)

		Emission amount			nt Movement amount		
No.		Atmosphere	Public water areas	Soil	Landfill	Sewerage	Outside of premises
003	Boron compounds	0	0	0	0	0	9
053	Ethylbenzene	455	0	0	0	0	3,997
080	Xylene	2,760	0	0	0	0	11,173
083	Cumene	620	0	0	0	0	2,600
273	n-dodecyl alcohol	4,341	0	0	0	0	740
296	1,2,4-trimethylbenzene	15,641	0	0	0	0	41,128
297	1,3,5-trimethylbenzene	7,600	0	0	0	0	15,090
300	Toluene	40,000	0	0	0	0	413,130
392	n-hexane	26	0	0	0	0	170
438	Methylnaphthalene	27	0	0	0	0	0

Changes in Recycling Consignment Fees under the Act on the Promotion of Sorted Collection and Recycling of Containers and Packaging (Group companies in Japan)



P.8

Environmental accounting

FY2022(non-consolidated) (Unit: 1,000 yen)

Classification	Investment amount	Expense amount	
Pollution prevention cost	145,720	161,733	
Global environmental protection cost	366,539	13,813	
Resource recycling cost	0	69,734	
Upstream / downstream cost	0	310	
Management activity cost	25,595	33,365	
Social activity cost	y cost 0		
*Investment amount: Investment in de conservation pur		nmental	
*Expense amount: Corporate expenses for the purpose of environmental conservation			

(Complying with the Environmental Accounting Guidelines 2005 of Ministry of the Environment)

Number of qualified personnel

2023.4.1(non-consolidated)

Pollution control manager	
Atmosphere	13
Water quality	9
Noise	2
Vibration	1
Noise and vibration	4
Dioxins	2
Specially controlled industrial waste chief administrator	44
Energy manager	15

Reporting list

FY 2022(non-consolidated)

The Act on Rationalizing Energy Use

Regular report Medium-to-long-term plan

The Act on Waste Management and Public Cleansing

Report of delivery status, etc. of industrial wastes manifests

Specially Controlled Industrial Waste disposal plan

Specially Controlled Industrial Waste disposal plan implementation status report

The Act on Special Measures concerning Promotion of Proper Treatment of PCB Wastes

PCB wastes, etc. storage and disposal status notification sheet

The Act on the Assessment of Releases of Specified Chemical Substances in the Environment and the Promotion of Management Improvement (PRTR)

Notification of release amounts and transfer amounts of Class I Designated Chemical Substance

The Act on Compensation for Pollution-related Health Damage

Report of imposition on Pollution Load

Number of sites conducting environmental risk assessments

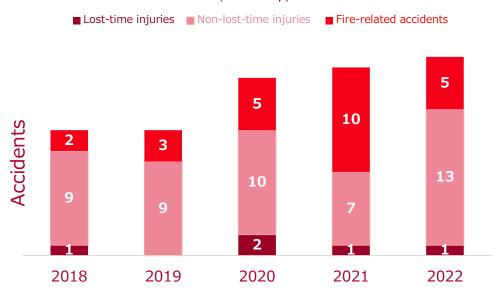
FY2022 (Group)

15 sites

Occupational Safety and Health

The number of accidents

(Our Group)



Occupational accident index

(Group companies in Japan)

	Frequency rate	Severity rate
Targets set by Japan Aluminium Association	1.70	0.02
Results for our company in fiscal 2022	2.31	0.04

^{*}Frequency rate: Number of fatal and non-fatal victims of occupational

accidents per one million hours worked

Rate of safety and health risk assessment implementation manufacturing site

FY2022(Group companies in Japan)

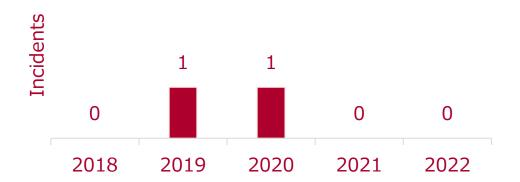
100 %

^{*}Severity rate: Workdays lost per 1,000 hours worked

Quality Assurance

Number of serious quality incidents

(non-consolidated)



Number and nature of toll-free inquiries

(Customer Service Center, Toyo Aluminum Ekco Products Co., Ltd.) (Number of inquiries)

FY	Product description	Store search	Complaint	Other	Total
2020	3,100	1,524	1,266	562	6,452
2021	2,799	1,284	1,178	730	5,991
2022	2,303	1,089	1,164	927	5,483